# FOR ADDITIONAL INFORMATION ON ISUZU'S FULL LINE OF LOW CAB FORWARD TRUCKS PLEASE VISIT

WWW.ISUZUCV.COM OR CALL (866) 441-9638



All photographs, illustrations, equipment, and technical data in this brochure are based on the latest information available at the time of publication. Isuzu Commercial Truck of America, Inc. reserves the right to make changes at any time, without notice, in prices, color materials, equipment, specifications, and models, and to discontinue models or equipment. Isuzu vehicles are assembled from components parts manufactured by Isuzu Motors Limited, its affiliated companies, and by independent suppliers who manufacture such components is lisually sexacting standards for quality, performance, and safety. Some vehicles are shown with optional equipment. Some equipment is dealer installed. Visit your authorized Isuzu dealer for warranty and other details. Facebook logo is a registered trademark of Meta. Instagram logo is a registered trademark of Meta. X logo a trademark of X Corp. Linkedln logo is a registered trademark of Linkedln Corporation. YouTube logo is a registered trademark of Google Inc. Tik Tok logo is a registered trademark of Heat. X logo is a registered trademark of Google Inc. Tik Tok logo is a registered trademark of Meta. Instagram logo is a registered trademark of Meta. Instagram logo is a registered trademark of Meta. X logo is a registered trademark of Google Inc. Tik Tok logo is a registered trademark of Meta. Not in the properties of trademark of Google Inc. Tik Tok logo is a registered trademark of Meta. Sirius XM is a registered trademark of Apple Inc. Mobileye is a trademark of Mobileye Vision Technologies LTD. Bluetooth is a registered trademark of Sirius XM Radio Inc. HD Radio is a registered trademark of Bluetooth SIG, In Copyright © 2026 Isuzu Commercial Truck of America, Inc. Copyright © 2026 Isuzu Commercial Truck of America, Inc.



2026 N-SERIES GAS

# THE TRUCKS YOU TRUST FOR THE WORK YOU DO

Today, more than ever, you need a truck that's dependable and durable ... efficient and capable ... designed for minimal downtime and maximum productivity ... a truck you can rely on to get the job done.

Whether you manage a large fleet or are a single owner-operator, an Isuzu N-Series gas truck is your best choice for your next truck. Here's why.

A Wide Range of Choices: What will it be? Standard Cab or Crew Cab ... wheelbases from 109 to 212 inches ... GVWRs from 12,000 to 19,500 pounds? Perhaps one of our brand-new Class 5 NQR or NRR gas-powered models? The choice is yours.

**Expertise:** A predecessor company of what is now known as Isuzu Motors Limited produced its first truck in 1922. Over a century later, Isuzu Motors Limited is one of the most experienced truck builders in the world.

**Durability:** Every Isuzu N-Series gas engine has a design life of 200,000 miles. That's a lot of miles. Coupled with durable transmissions, the Isuzu N-Series gas trucks are built to last. The NPR and NPR-HD are equipped with a GM transmission and the NQR and NRR are equipped with an Allison Transmission.

**Productivity:** The low cab forward design of Isuzu trucks provides more cargo space within a given overall length plus best-in-class maneuverability. That means drivers can reach tighter places in less time. And the Isuzu Hexapod cab maximizes interior space and optimizes comfort.

**Low Cost of Ownership:** Isuzu's available Priority Service Maintenance Program allows you to pay in advance for your maintenance in advance—allowing you to budget your transportation costs up front while keeping your truck in top condition

**Peace of Mind:** Isuzu trucks are backed with warranties that demonstrate our belief in our product, and our extended warranties help you protect your investment for up to five years or 150,000 miles (whichever comes first), depending on model.

Isuzu has been the best-selling low-cab-forward truck in America every year since 1986. We invite you to find out for yourself what has inspired such loyalty—and why Isuzu trucks will be the trucks you trust for the work you do.



# **HEAD OF THE CLASS(ES)**

Do you need the convenience of a gasoline engine together with the capability of a Class 5 truck? Look no further.

Class 5 NQR and NRR: The NQR (17,950-lbs. GVWR) and its even more robust big brother, the NRR (19,500-lbs. GVWR), are available in both Standard Cab (132.5- to 212-in. wheelbases) and Crew Cab (150- or 176-in. wheelbases) models.

In all of these configurations, moving the power from the engine to the wheels is the job of the standard Allison 1000 6-speed automatic transmission. This transmission is part of Allison's Rugged Duty Series™—perfect for the demands of a Class 5 truck.

The Class 5 NQR and NRR are now offered in extended wheelbases. The NQR is offered with a 200-in. wheelbase that can be equipped with a 22-ft body. The NRR offers a 200-in. and a 212-in. body, with body lengths up to 24-ft.

Class 3 NPR and Class 4 NPR-HD: If you're looking for a truck with a gasoline engine but don't need the heavy hauling ability of our Class 5 models, consider the Class 3 NPR (12,000-lb. GVWR) and the Class 4 NPR-HD (14,500-lb. GVWR). Both offer:

- Standard and Crew Cab models
- Standard Cab models (four wheelbases 109 to 212 in.) to accommodate body lengths from
- Crew Cab models (two wheelbases 150 and 176-in.) for 12- to 16-feet bodies

## THE ENGINE THAT COULD

All of Isuzu's N-Series gas trucks are powered by a 6.6-liter V8 that has been engineered to give you the best of all worlds:

- Clean: Meets published Federal emission standards through the 2026 model year
- Powerful: Generates an impressive 350 horsepower and 425 lbs.-ft. of torque for great throttle response even with full loads
- Durable: Cast-iron block specifically designed for heavy-duty use
- Efficient: Aluminum head design incorporates direct injection, variable valve timing, and an air intake humidity sensor, making this powerplant a fuel sipper, not a fuel gulper

The first gasoline-powered N-Series trucks were introduced in 1994. The last 30 years have been a time of continued improvement, and we are sure you won't be disappointed with the performance and uptime.





# N-SERIES GAS HIGHLIGHTS



#### SPACIOUS CAB

Isuzu trucks offer two cab choices, seating for three or seven. Both cabs are built with the driver and passenger in mind. The most notable feature of the cab is the forward visibility. The large windshield and low-cab-forward design give drivers approximately 16 more feet of visibility in front of the cab compared to a conventional-cab truck. Vertical A-pillars located at the front corners of the cab provide an expanded peripheral view.



#### IN-FRAME FUEL TANK

The 38.6-gallon in-frame fuel tank is conveniently placed between the rear frame rails. This rearward position keeps the tank free from interfering with body mounts and doesn't clutter the frame rails. The larger tank also increases range to keep refueling stops to a minimum.



#### **BRAKES**

A four-wheel-disc braking system enhances braking performance while improving pedal feel. This braking system utilizes a vacuum + power assist and an anti-lock braking system (ABS).




#### LED LIGHTS

LED headlamps and daytime running lights improve safety and styling. With brighter illumination, drivers have better visibility in nighttime conditions and their trucks are more easily visible to pedestrians and oncoming traffic.




#### INTERIOR

The interior has a two-tone gray interior trim, and the seats are covered with a gray and blue cross-pattern tricot fabric that improves the look and feel while being durable for the daily grind.



#### 6.6L V8 GAS ENGINE

All gas-powered N-Series trucks are equipped with an advanced 6.6-liter V8 gasoline engine. The engine produces: 350-hp and 425-lb-ft. torque. This advanced engine is powerful, efficient, and most of all, durable.



#### TRANSMISSION

Every gas-powered NPR and NPR-HD is equipped with a 8-speed automatic transmission. This Hydra-Matic transmission includes a lock-up torque converter and two overdrive gears. Every gas-powered Isuzu NQR and NRR is equipped with an Allison 1000 Rugged Duty Series™ (RDS) six-speed double-overdrive transmission.

# ACCESSORIES



Heated flat and convex mirrors with or without dual remote controls. Heated mirrors prevent fogging and ice collection with a quick push of a cab switch. For added convenience, available remote controls allow the driver to quickly adjust the angle of the mirrors.



To help maximize fuel efficiency, the customdesigned Isuzu air deflector directs air over the top and around the sides of the truck body to reduce drag.



CHROME GRILLE

Chrome-accented grille enhances styling.



HIGH-VISIBILITY SEATBELTS

High-visibility orange seatbelts provide quick visual verification that seat belts are being worn to conform with safety regulations. (Driver and right front passenger seats only.)



FIRE EXTINGUISHER & REFLECTOR KIT

Meets DOT specifications for Regulation 393.95. Provides additional driver safety. Custom engineered box fits specifically in the dedicated rear cargo organizer.




Alarm sounds when the vehicle is placed in reverse. Audible warning alerts any nearby people that the vehicle is backing up.



**MOBILEYE** ®

This passive advanced driver-assistance system provides alerts and warnings for enhanced safety. The system incorporates Forward Collision Warning, Pedestrian Collision Warning, Lane Departure Warning, and Headway Monitoring and Warning.



SUSPENSION SEAT

The adjustable suspension seat is designed to increase driver comfort and help reduce fatigue by dampening the impact of rough road surfaces. Not available on Crew Cab. (High-visibility seat belt sold separately.)



**SEAT COVERS** 

Designed and tailored for a custom fit, these seat covers help reduce seat wear and tear to protect your investment while enhancing the look and feel of the cabin. Available on Standard and Crew Cab models.



**AGM BATTERY** 

AGM 825 CCA – Absorbed Glass Mat Battery provides a sealed, maintenance-free battery solution.



**BLOCK HEATER & RECEPTACLE** 

Warms engine coolant for more efficient cold engine start up. Reduces the need for prolonged engine warm-up.



KEYLESS ENTRY

Conveniently locks and unlocks all cab doors at the push of a button. Two transmitters included.



#### **TOUCHSCREEN AUDIO SYSTEM**

The Alpine iLX-407 is equipped with a convenient touchscreen display and provides 200 watts of sound. This versatile system works with Apple CarPlay® and Android Auto™ which give you access to a number of smartphone apps including navigation. It is also equipped with built-in Bluetooth®, SiriusXM® connectivity (antennae and subscription required), an HDMI input, an HD Radio™ tuner, and more. A USB port and AUX input are also included.

A backup camera is also available with the system. When ordering the audio system, select this upgrade to enhance your driving experience and safety.

#### **Other Optional Equipment:**

- Spare Keys (2 additional keys)
- 102-in. Side Mirror Bracket
- Front Fascia Protector
- Speed Limiting to 65 mph

10 2026 N-Series Gas

# **NPR**

CLASS 3



CLASS 5





STANDARD CAB

**CREW CAB** 

**GVWR** 12,000 lb.

**GCWR** 18,000 lb.

**PAYLOADS** 6,115 - 6,846 lb.

**6-6L** 8-CYLINDER ENGINE 350 HP / 425 LB-FT TORQUE



# **NPR-HD**

CLASS 4





STANDARD CAB

**CREW CAB** 

**GVWR** 14,500 lb.

**GCWR** 20,500 lb.

**PAYLOADS** 8,277-8,986 lb.

**6.6** L **8-CYLINDER ENGINE** 350 HP / 425 LB-FT TORQUE







STANDARD CAB

**CREW CAB** 

**GVWR** 17,950 lb.

**GCWR** 23,950 lb.

**PAYLOADS** 11,407 - 12,064 lb.

**6-6L** 8-CYLINDER ENGINE 350 HP / 425 LB-FT TORQUE

ALLISON 1000 RDS TRANSMISSION

# NRR

CLASS 5





STANDARD CAB

**CREW CAB** 

**GVWR** 19,500 lb.

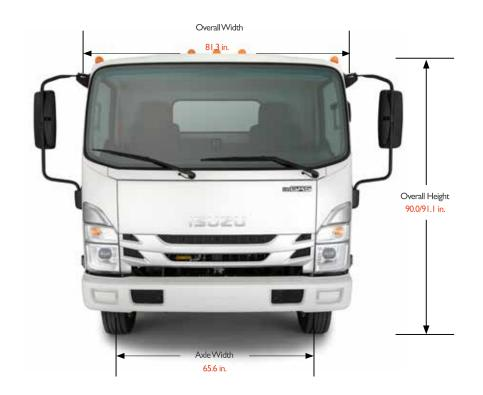
**GCWR** 25,500 lb.

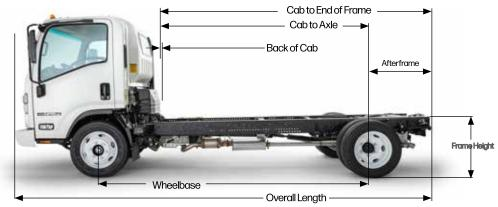
**PAYLOADS** 12,954-13,611 lb.

**6.6**L **8-CYLINDER ENGINE** 350 HP / 425 LB-FT TORQUE

ALLISON 1000 RDS TRANSMISSION

## **DIMENSIONS & CAPACITIES**





#### STANDARD CAB

		NPR		NPR-HD				
Wheelbase (in.)	Curb Weight (lbs.)	Body Payload (lbs.)	Model Codes	Curb Weight (lbs.)	Body Payload (lbs.)	Model Codes		
109	5,154	6,846	1C1	5,514	8,986	1F1		
132	5,256	6,744	1C2	5,593	8,907	1F2		
150	5,285	6,715	1C3	5,633	8,867	1F3		
176	5,333	6,667	1C4	5,674	8,826	1F4		
CREW CAB								
150	5,834	6,166	1D3	6,182	8,318	1G3		
176	5,885	6,115	1D4	6,223	8,277	1G4		

#### STANDARD CAB

Wheelbase (in.)	Cab to Axle (in.)	Cab to End of Frame (in.)	Back of Cab (in.)	OAL (in.)	OAH (in.)	OAW (in.)	Afterframe (in.)	Fame Height (in.)	Frame Rail Width (in.)	Body Length (ft.)
109 <sup>†</sup>	86.5	129.6	7.7	200.5	92.4*	81.3	43.1	33 <sup>++</sup>	33.5	10-12
132.5	110	153.1	7.7	224	92.4*	81.3	43.1	33**	33.5	12-14
150	127.5	170.6	7.7	241.5	92.4*	81.3	43.1	33 <sup>++</sup>	33.5	16-18
176	153.5	196.6	7.7	267.5	92.4*	81.3	43.1	33**	33.5	18-20
200#	177.5	220.6	7.7	291.5	92.4*	81.3	43.1	33 <sup>++</sup>	33.5	22
212***	189.5	232.6	7.7	303.5	92.4*	81.3	43.1	33 <sup>++</sup>	33.5	24
CDEWCAR										

#### **CREW CAB**

150	88.5	131.6	5.0	241.5	92.4**	81.3	43.1	33††	33.5	12
176	114.5	157.6	5.0	267.5	92.4**	81.3	43.1	33 <sup>++</sup>	33.5	16
200#	138.5	181.6	5.0	291.5	92.4**	81.3	43.1	33 <sup>++</sup>	33.5	18
212***	150.5	193.6	5.0	303.5	92.4**	81.3	43.1	33 <sup>++</sup>	33.5	20

<sup>†</sup> NPR, NPR-HD only ††NQR and NRR only

#### **STANDARD CAB**

	N	QR			NRR		
Wheelbase (in.)	Curb Weight (lbs.)	Body Payload (lbs.)	Model Codes	Curb Weight (lbs.)	Body Payload (lbs.)	Model Codes	
132.5	5,886	12,064	1R2	5,889	13,611	1U2	
150	5,929	12,021	1R3	5,932	13,568	1U3	
176	5,983	11,967	1R4	5,986	13,514	1U4	
200	6,285	11,665	1R5	6,288	13,212	1U5	
212	N/A	N/A	N/A	6,334	13,166	1U6	

#### **CREW CAB**

150	6,479	11,471	1S3	6,482	13,018	1V3
176	6,543	11,407	184	6,546	12,954	1V4
200	6,845	11,105	185	6,848	12,652	1V5
212	N/A	N/A	N/A	6,894	12,606	1V6

14 2026 N-Series Gas

<sup>\*</sup>NPR Standard Cab is 90 in. and NPR-HD Standard Cab is 90.9 in. "NPR and NPR-HD Crew Cab is 91.1 in.

### **CLASS 3-4 STANDARD WARRANTY**

#### NEW VEHICLE LIMITED WARRANTY

Warranty Limitations: Time or Mileage, Whichever Occurs First

New Vehicle Warranty	Years	Miles
Basic	3	36,000
Engine Transmission - 8L-90 Drivetrain	5	75,000
Frame Rails	3 5*	36,000 Unlimited*
Corrosion (Rust Through)	4	Unlimited
Roadside Assistance	3 5 <sup>†</sup>	36,000 75,000†
<b>Emission Warranty</b>	Years	Miles
Emissions Control System - Federal	5	50,000
Emission Control System (NPR model) - California**	3 7	50,000 70,000
GHG Emission	5	50,000
Tire	2	24,000
Tire Pressure Monitoring System	5	50,000

<sup>\*</sup> After 3 years or 36,000 miles (whichever occurs first), labor and parts coverage is 50% for up to 5 years.

## **EXTENDED WARRANTY**

60 MONTHS / 150,000 MILES

(See Your Authorized Isuzu Dealer for Additional Extended Warranty Coverages)

#### **ENGINE**

All internally lubricated parts including, but not limited to, cylinder block, head, oil pan, thermostat housing, flywheel, intake manifolds, and the following internal parts: Oil pump, pistons with rings, crankshaft and bearings, connecting rods and bearings, head bolts, cylinder head gasket, intake and exhaust valves, rocker arm assembly, camshaft actuator, camshaft, front and rear main seals

#### **DRIVE AXLE**

Differential, axle shafts, all seals and bearings

#### **TRANSMISSION**

Transmission case and all internal parts

#### **ROADSIDE ASSISTANCE**

Roadside assistance and towing to the nearest dealer for covered repairs on the vehicle at no additional charge

#### The warranty coverages are determined by the mileage of the vehicle and the number of years from the delivery date. The warranty coverages are limited by whichever occurs first. Please see your authorized Isuzu dealer for warranty details.

## **CLASS 5 STANDARD WARRANTY**

#### NEW VEHICLE LIMITED WARRANTY

Warranty Limitations: Time or Mileage, Whichever Occurs First

New Vehicle Warranty	Years	Miles		
Basic	3	36,000		
Engine Drivetrain	5	75,000		
Transmission - Allison*	5	Unlimited		
Frame Rails	3 5**	36,000 Unlimited**		
Corrosion (Rust Through)	4	Unlimited		
Roadside Assistance	3 5 <sup>†</sup>	36,000 75,000†		
New Vehicle Warranty	Years	Miles		
Federal Defect	5	50,000		
GHG Emission	5	50,000		
Tire	2	24,000		
Tire Pressure Monitoring System	5	50,000		

<sup>\*</sup>The Allison automatic transmission is warranted separately by Allison Transmission. The warranty coverages are determined by the mileage of the vehicle and the number of years from the delivery date. The warranty coverages are limited by whichever occurs first. Please see your authorized Isuzu dealer for warranty details.

## **EXTENDED WARRANTY**

60 MONTHS / 150,000 MILES

(See Your Authorized Isuzu Dealer for Additional Extended Warranty Coverages)

#### **ENGINE**

All internally lubricated parts including, but not limited to, cylinder block, head, oil pan, thermostat housing, flywheel, intake manifolds, and the following internal parts: Oil pump, pistons with rings, crankshaft and bearings, connecting rods and bearings, head bolts, cylinder head gasket, intake and exhaust valves, rocker arm assembly, camshaft actuator, camshaft, front and rear main seals

#### **DRIVE AXLE**

Differential, axle shafts, all seals and bearings

#### **ROADSIDE ASSISTANCE**

Roadside assistance and towing to the nearest dealer for covered repairs on the vehicle at no additional charge

The warranty coverages are determined by the mileage of the vehicle and the number of years from the delivery date. The warranty coverages are limited by whichever occurs first. Please see your authorized Isuzu dealer for warranty details.

<sup>&</sup>lt;sup>†</sup> Tows related to emissions issues may be covered for up to 5 years or 75,000 miles (whichever occurs first).

<sup>\*\*</sup>Please see warranty booklet for coverage details.

<sup>\*\*</sup>After 3 years or 36,000 miles (whichever occurs first), labor and parts coverage is 50% for up to 5 years.

<sup>&</sup>lt;sup>†</sup>Tows related to emissions issues may be covered for up to 5 years or 75,000 miles (whichever ocurrs first).

<sup>\*</sup>The transmission is not covered under this extended warranty.

## THE SUPPORT YOU DESERVE FOR THE TRUCKS YOU TRUST



Call (866) 441-9659 – 24/7/365 – It is as simple as that when you're in need. Roadside Assistance is standard on all new Isuzu trucks. It covers tows, jump starts, lock outs, and fueling (owner is responsible for cost of fuel). Please see an authorized Isuzu dealer for details.



Specifically designed replacement parts developed for Isuzu trucks are approved for all warranty repairs and carry a one-year/unlimited-mile warranty. See an Isuzu dealer for warranty details.



Preventive maintenance increases your operating efficiency and maximizes your fuel economy. This comprehensive program protects you against increasing labor and parts costs for up to five years. PSMP also guarantees you "Priority" treatment during your service visits and when roadside assistance is needed. And, any unused portion of your PSMP can be rolled into your next purchase, transferred to the truck's next owner, or refunded to you.



Isuzu FleetValue Parts are priced to compete with aftermarket parts—but have been engineered to meet Isuzu's stringent specifications and exacting standards for quality, performance, safety, and reliability. And they carry a one-year, unlimited-mile warranty.



Isuzu Finance of America offers exclusive programs, like the Isuzu iLease, through authorized Isuzu dealers nationwide. The iLease is by far the most cost-effective option for qualifying customers, allowing them to take advantage of low monthly payments. Ask your Isuzu dealer for more information on Isuzu Finance offerings that will best fit your business needs!

